
House Plans & Elevation Design

Different Types of Floor Plans

- Floor
- Foundation
- Elevation
- Electrical
- Plumbing
- Construction
- Perspective
- Roof Plan
- Heating & Cooling
- Landscaping
- Furniture
- Expansion

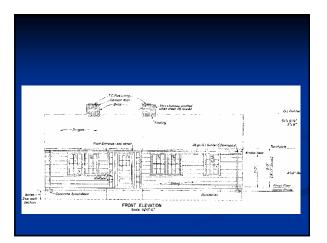
Floor Plan

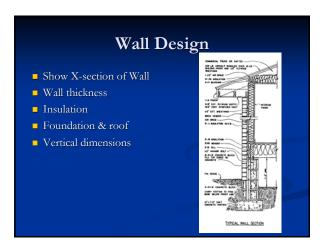
- House layout
- House dimensions
- Room sizes
- Most important and primary design




Elevation Plan

- Illustrate outside of house
 - Roof (shingle type)
 - Outdoor wall design
- 1Dimensional view Only shows one side





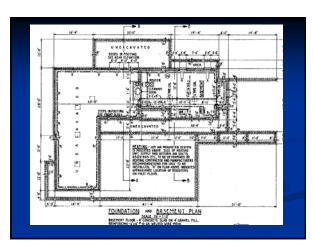
Electrical Plan Wiring Light Fixtures Switches Outlets Electrical Box



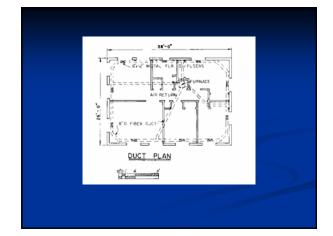
Plumbing Plan ■ Hot water heater ■ Water fixtures ■ Bath tub ■ Dishwasher ■ Washer connections

■ Piping

Foundation Plan ■ Foundation width Footings ■ For basements, floor thickness

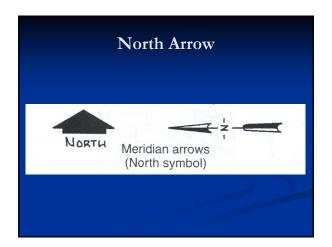


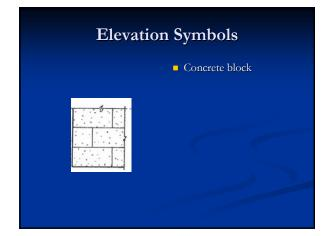
Heating/Cooling Plan aka HVAC Plan ductwork Furnace location Air conditioner





Elevation & Floor Plan Symbols

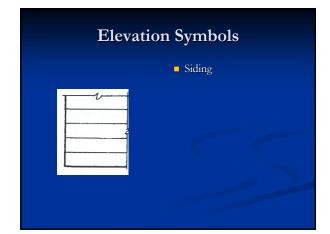
-	
•	·














-	

